

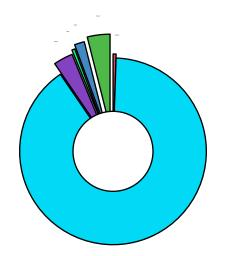
Potency Results

Sample Name: Super Purps Client: Earthy Now Client Batch ID: Pinnacle-Analytics.com 3549 Lear Way, Suite 101 Medford OR 97504 P:(541)300-8217


Sample ID: rC-H-390-E2434 Matrix: Flower Prep Analyst: Jeff A. Analysis Method: 0668534+1 H4 5-24-2024 #1.lcm Sampling Method: N/A Reference Method: JCB 2009: HPLC/DAD Analysis Batch: 11-6-2024 H4 302, 390 Flower

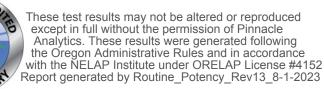
Date Sampled: 11/5/2024 Date Reported: 11/8/2024 Client License: AG-R1047246IHG 14010 Hwy 62 Eagle Point OR 97524 For R&D Purposes Only

Total THC (THCA*0.877+d9-THC)	
Total CBD (CBDA*0.877+CBD)	16.7%
Moisture Content	11.8%



Cannabinoid	% Weight	mg/g
CBDVA	0.109	1.09
CBDV	<loq< td=""><td><loq< td=""></loq<></td></loq<>	<loq< td=""></loq<>
CBDA*	18.7	187.0
CBGA	0.699	6.99
CBG	0.108	1.08
CBD*	0.358	3.58
THCV	<loq< td=""><td><loq< td=""></loq<></td></loq<>	<loq< td=""></loq<>
CBN	<loq< td=""><td><loq< td=""></loq<></td></loq<>	<loq< td=""></loq<>
d9-THC*	<loq< td=""><td><loq <="" td=""></loq></td></loq<>	<loq <="" td=""></loq>
d8-THC*	<loq< td=""><td><loq< td=""></loq<></td></loq<>	<loq< td=""></loq<>
CBC	<loq< td=""><td><loq< td=""></loq<></td></loq<>	<loq< td=""></loq<>
THCA*	0.817	8.17
Total Cannabinoids		208.0
*ORELAP Accredited Analyte Limit Of Quantitation: 0.1%, a		ured





Kr<mark>is Ford, PhD Lab Director</mark>



Quality Control Results

Analyst: Jeff A.

Analysis Batch: 11-6-2024 H4 302, 390 Flower

Pinnacle-Analytics.com 3549 Lear Way, Suite 101 Medford OR 97504 P:(541)300-8217

	Duplicate I H-0-E2431-b		LCS % Re C-FL-110624		Method B C-FB-110624	
CBDA	3.11%	10%	98.6%	90-110%	<loq 2<="" th=""><th>LOQ/2</th></loq>	LOQ/2
CBD	2.67%	30%	97.5%	90-110%	<loq 2<="" th=""><th>LOQ/2</th></loq>	LOQ/2
d9-THC	<loq%< th=""><th>30%</th><th>100.0%</th><th>90-110%</th><th><loq 2<="" th=""><th>LOQ/2</th></loq></th></loq%<>	30%	100.0%	90-110%	<loq 2<="" th=""><th>LOQ/2</th></loq>	LOQ/2
d8-THC	<loq%< th=""><th>30%</th><th>96.0%</th><th>90-110%</th><th><loq 2<="" th=""><th>LOQ/2</th></loq></th></loq%<>	30%	96.0%	90-110%	<loq 2<="" th=""><th>LOQ/2</th></loq>	LOQ/2
ТНСА	3.81%	10%	99.5%	90-110%	<loq 2<="" th=""><th>LOQ/2</th></loq>	LOQ/2

RPD: Relative Percent Difference between unknown sample and its duplicate LCS: Laboratory Control Sample with known concentration Case Comments: There were no divergences from ordinary Quality Control procedures or SOPs.



These test results may not be altered or reproduced except in full without the permission of Pinnacle Analytics. These results were generated following the Oregon Administrative Rules and in accordance with the NELAP Institute under ORELAP License #4152 Report generated by Routine_Potency_Rev13_8-1-2023

Kris Ford, PhD Lab Director

Pg 2 of 2